### **CITY OF CONWAY**

Arkansas

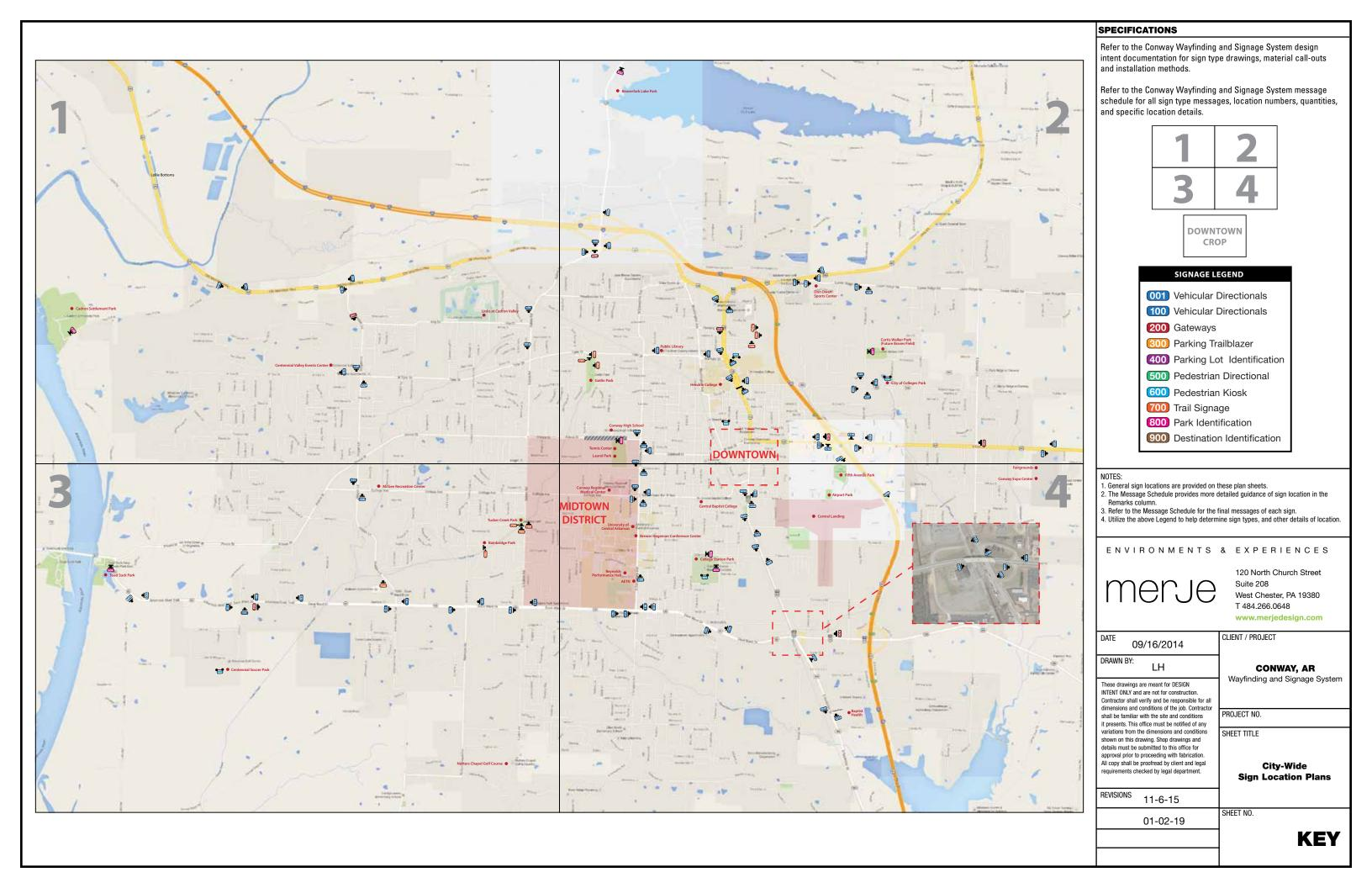
City Wayfinding Program Location Plans

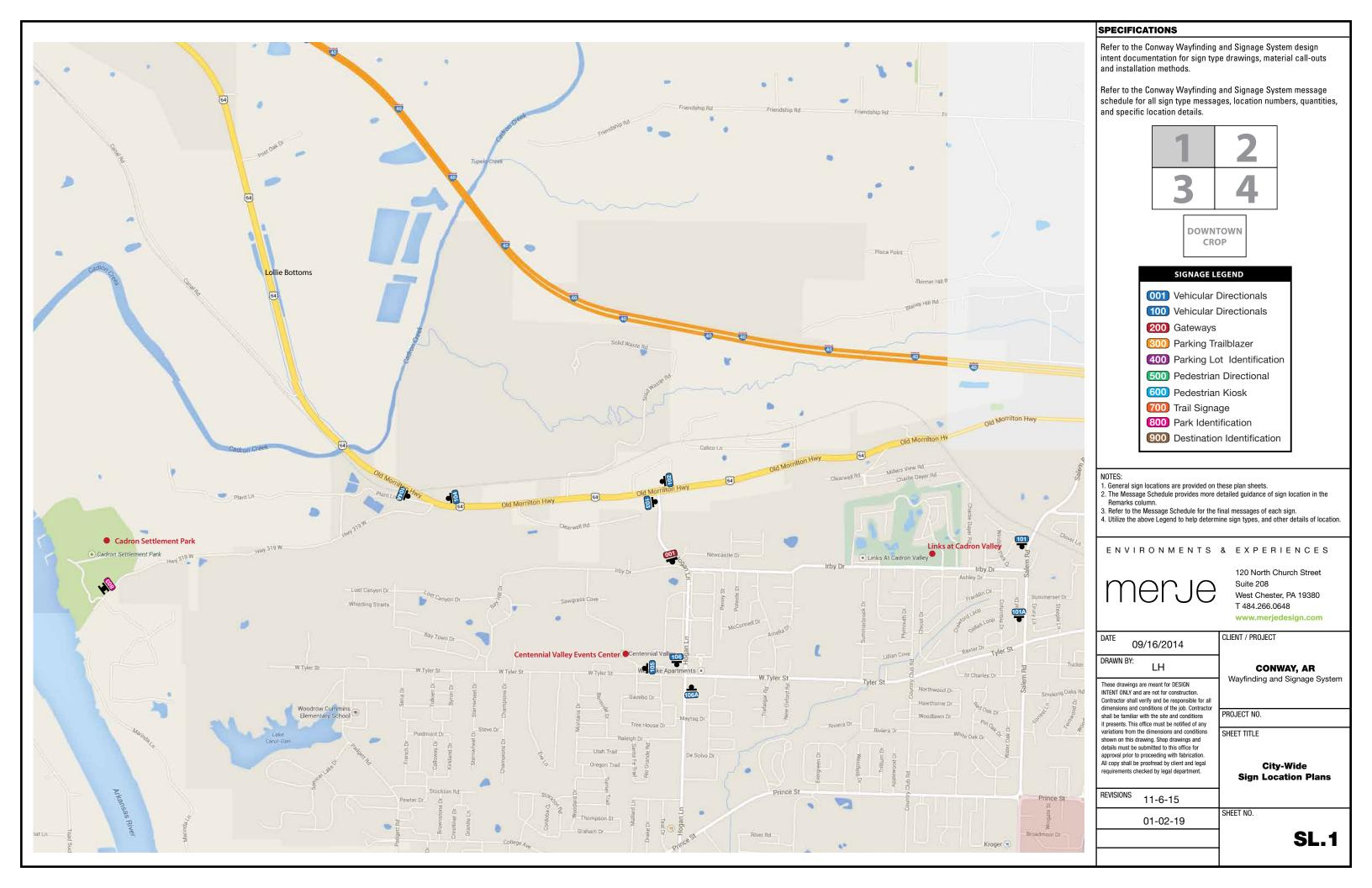
FINAL: November 6, 2015 UPDATED: January 2, 2019

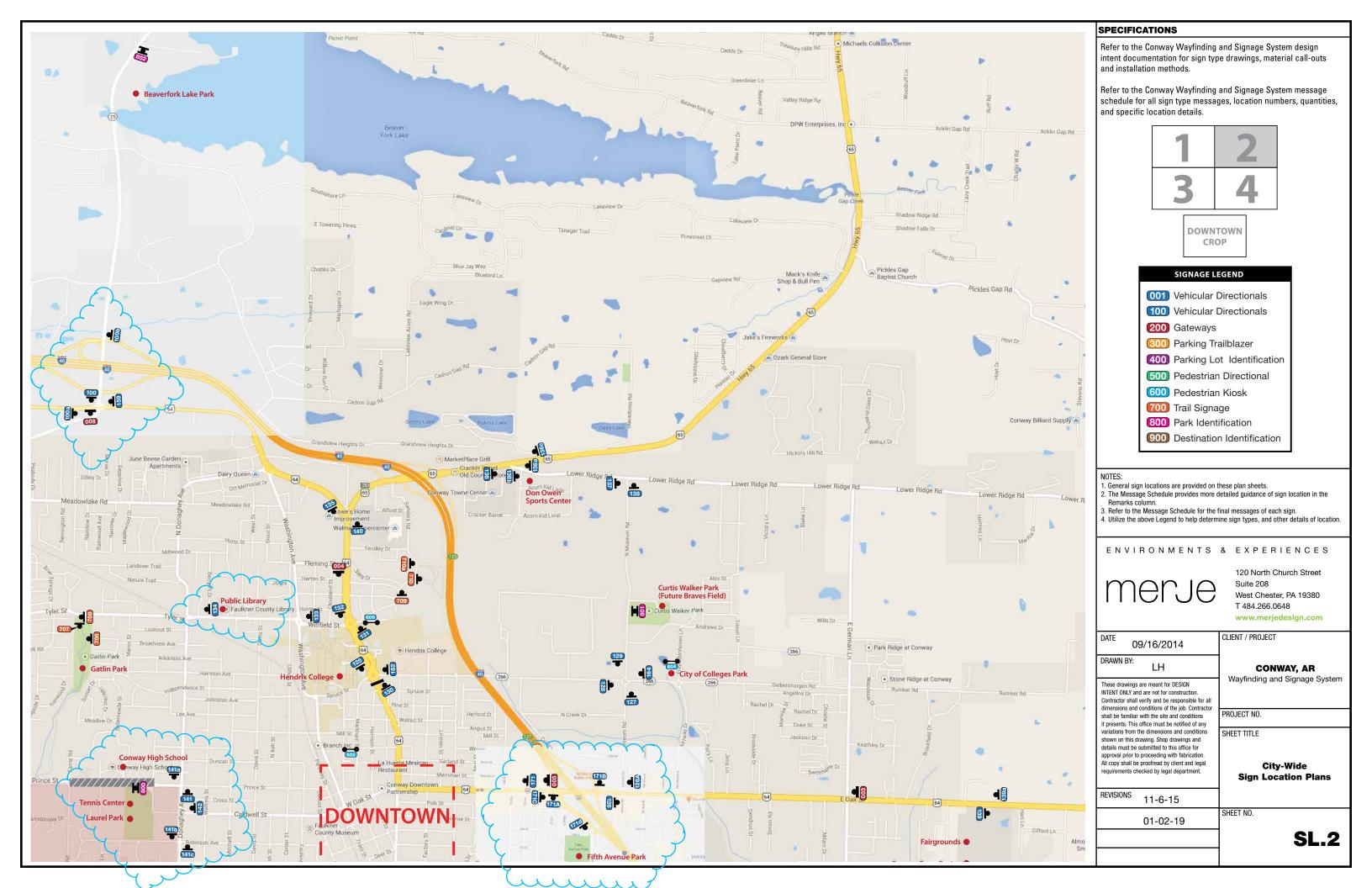


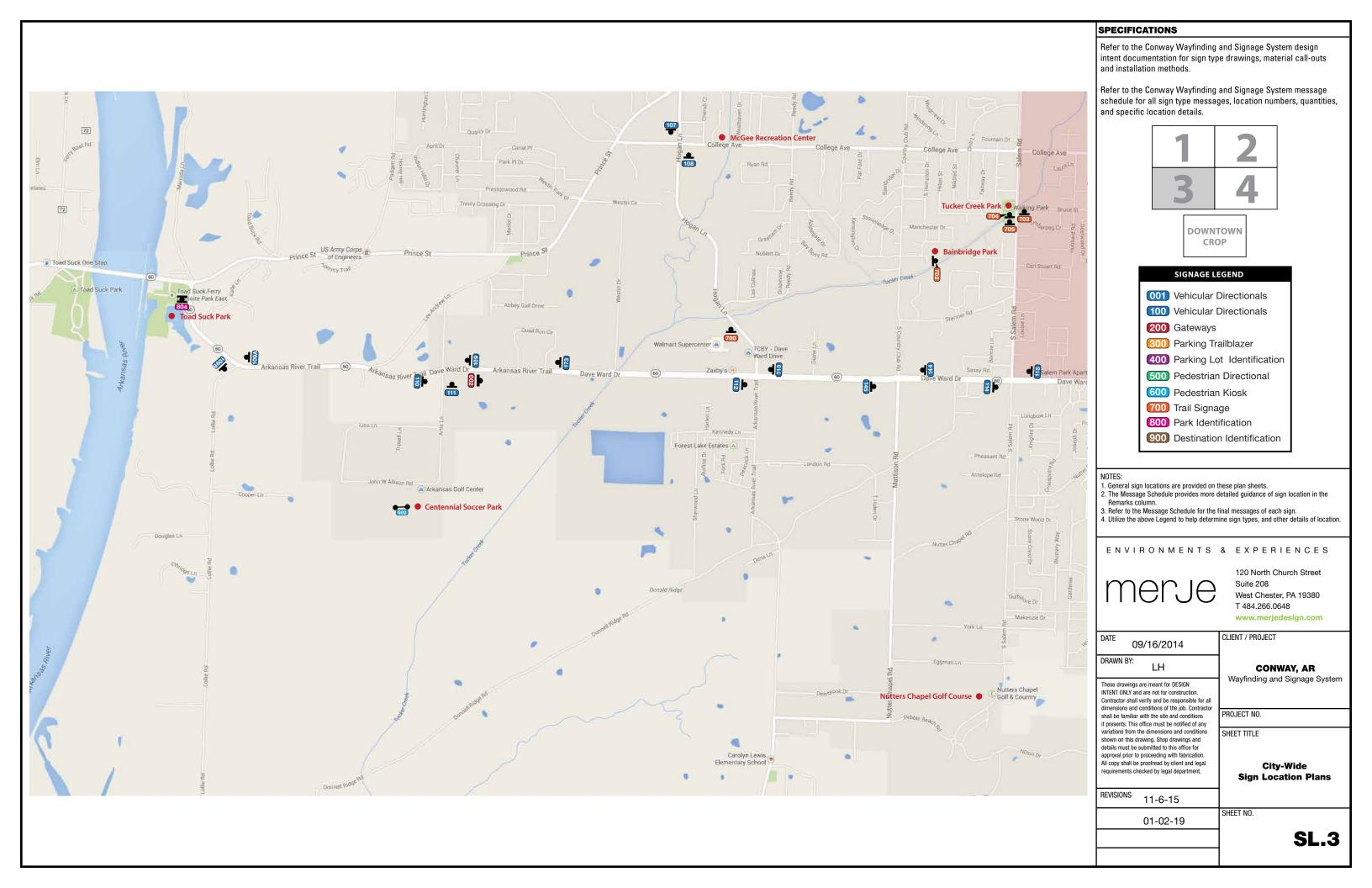
120 North Church Street Suite 208 West Chester, PA 19380 T 484.266.0648 www.merjedesign.com

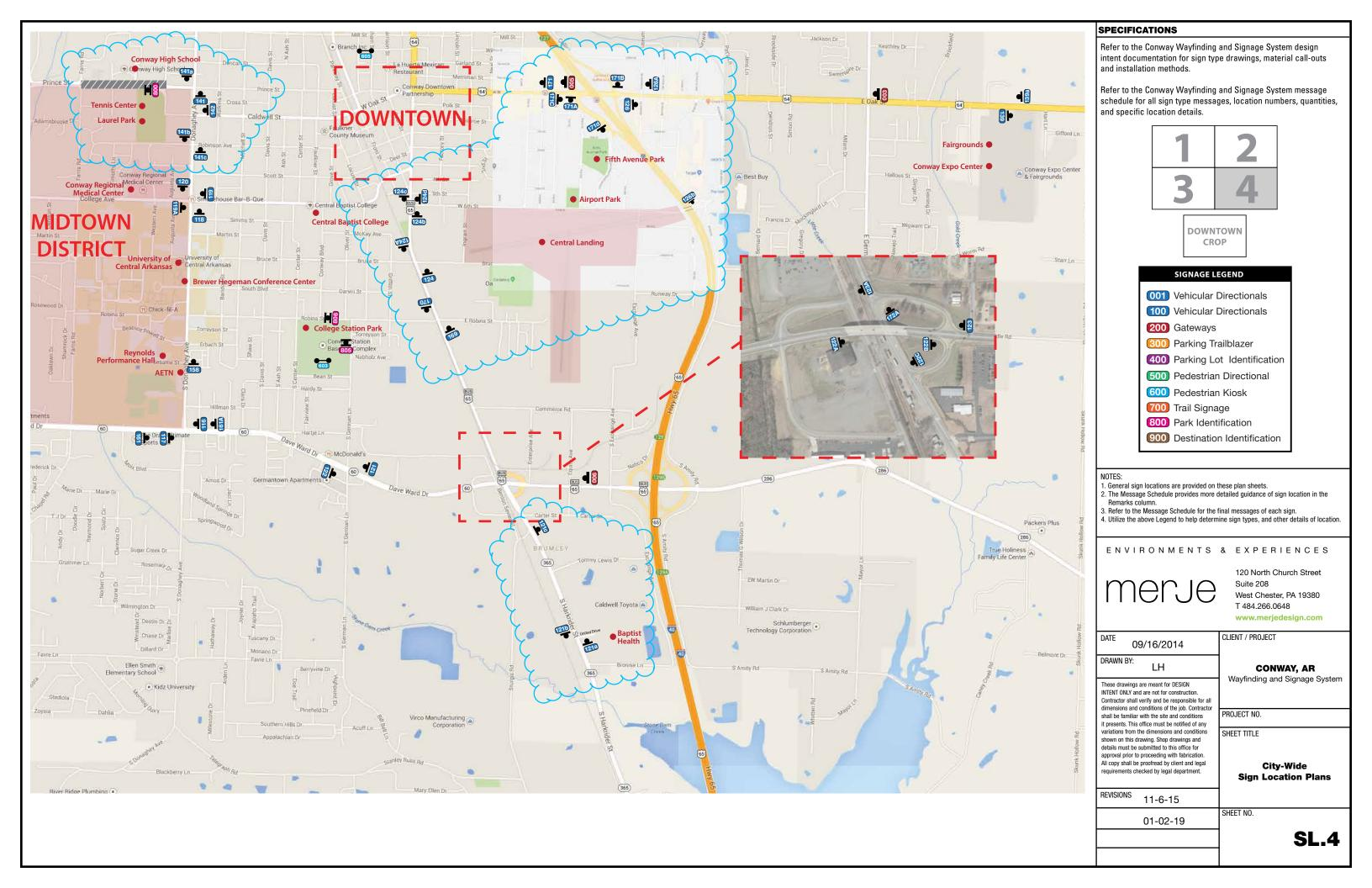
A Location Plans

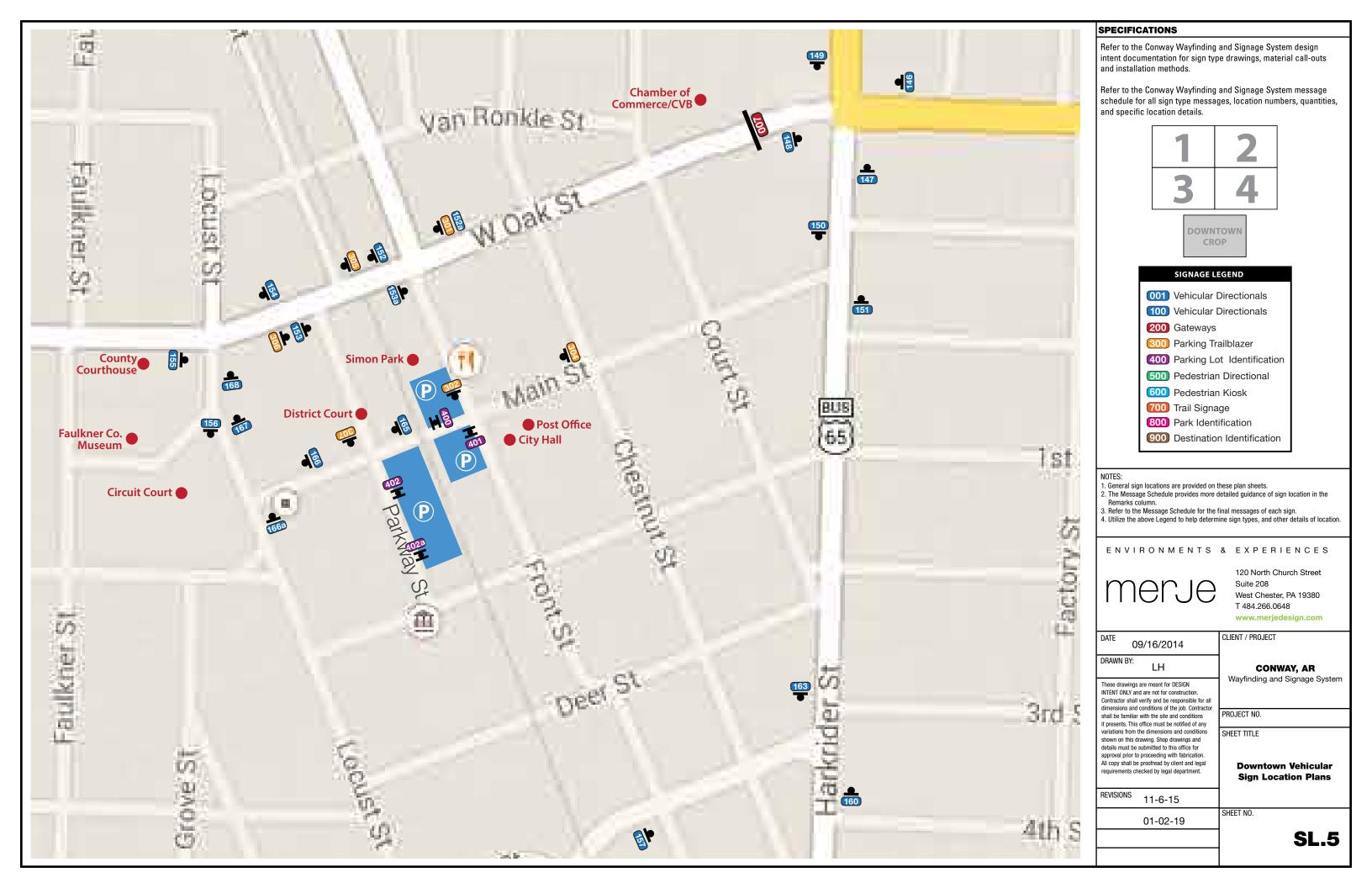


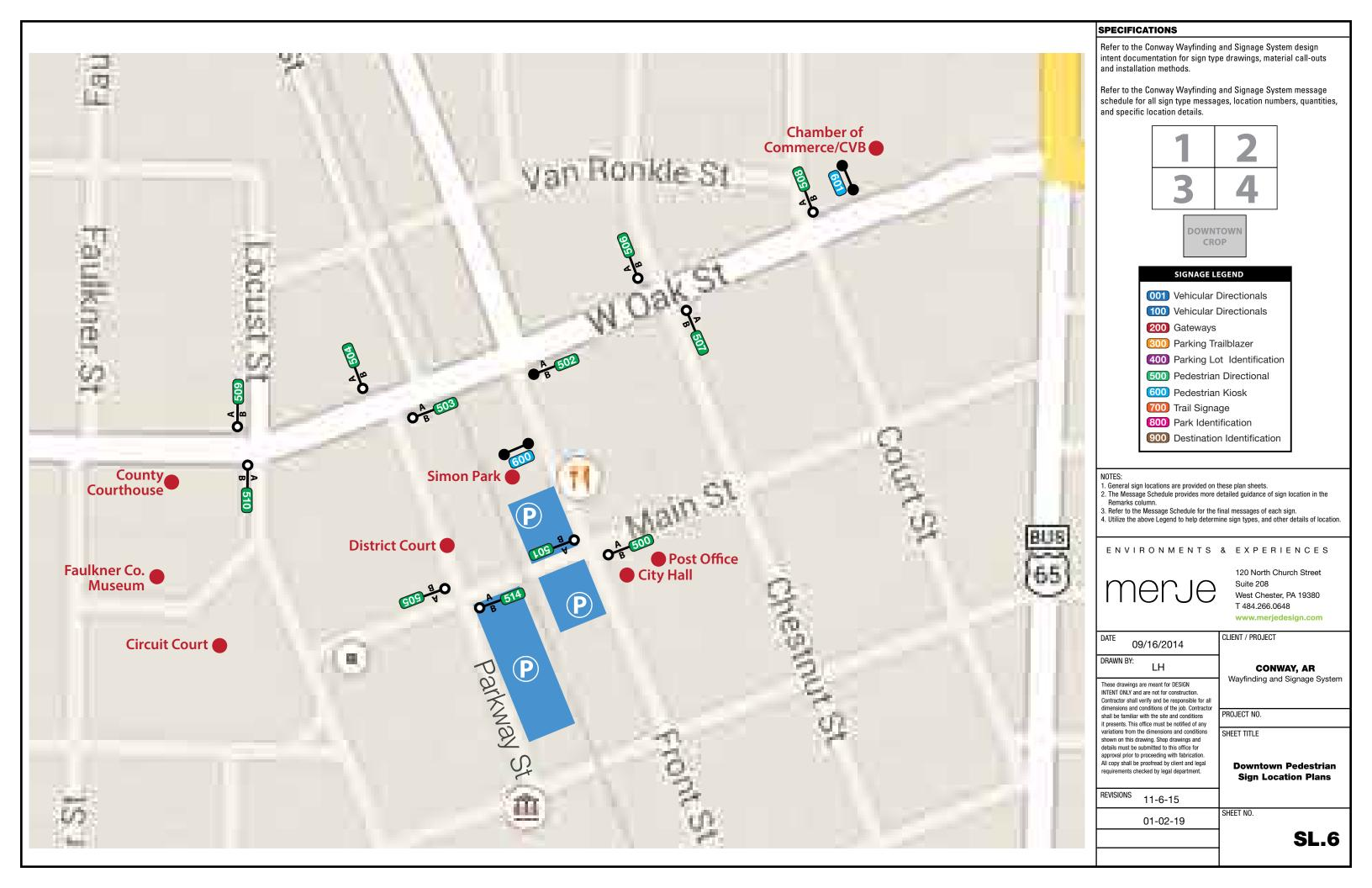


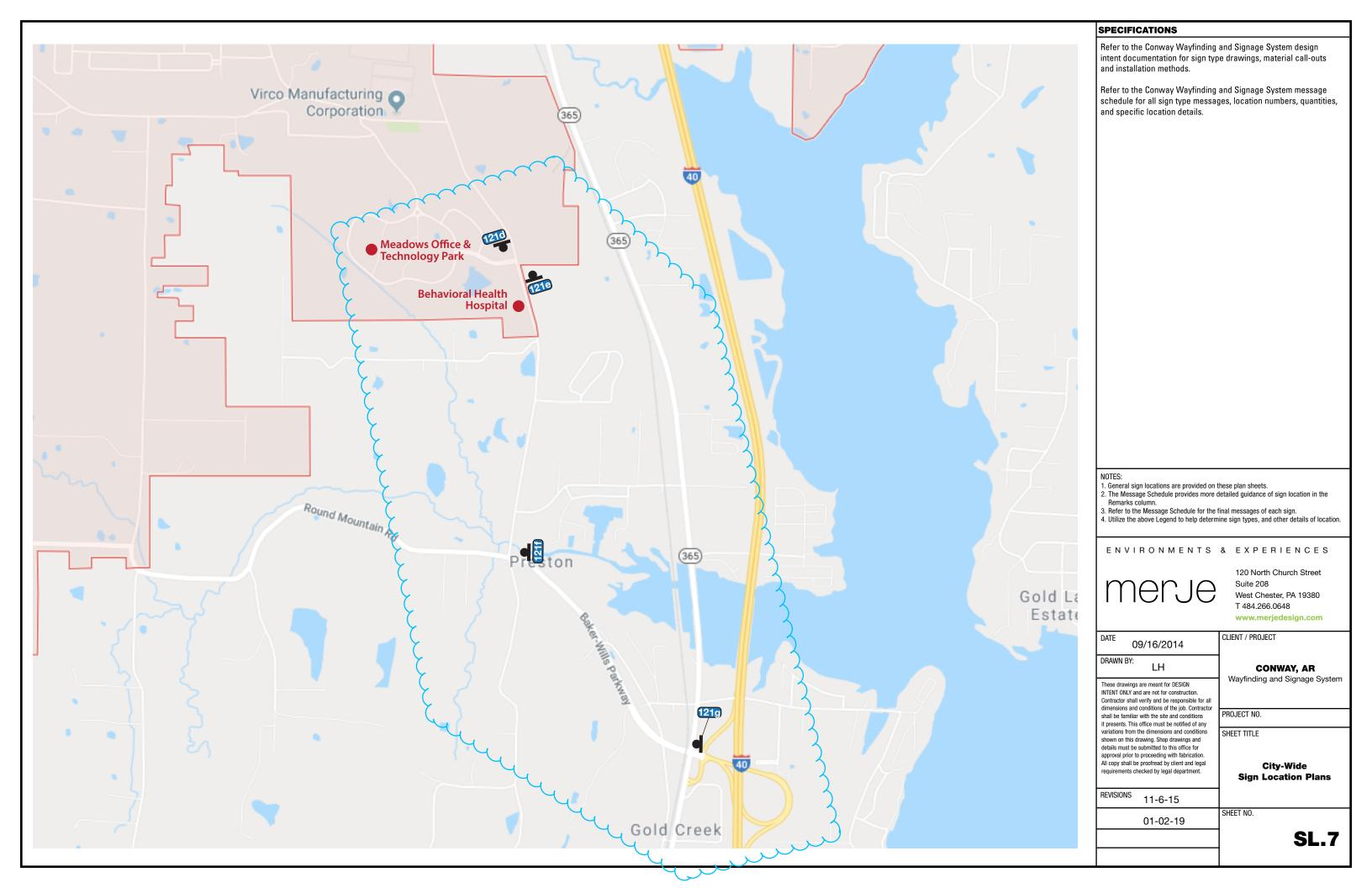












**B** Location Details





LOCATION NO. 006

SIGN TYPE: GATE.1

PLAN SHEET: SL.4



# EXISTING DOWNTOWN GATEWAY



CLIENT / PROJECT



LOCATION NO. 007

SIGN TYPE: GATE.1

PLAN SHEET: SL.5

LOCATION NO. 005

PLAN SHEET: SL.2

SIGN TYPE: GATE.1

LOCATION NO. 008

SIGN TYPE: GATE.1

PLAN SHEET: SL.2

REVISIONS

DATE BY DESCRIPTION

ENVIRONMENTS & EXPERIENCES

120 North Church Street
Suite 208
West Chester, PA 19380
T 484.266.0648
www.merjedesign.com

**Conway, AR**Wayfinding and Signage System

DATE: January 2, 2019

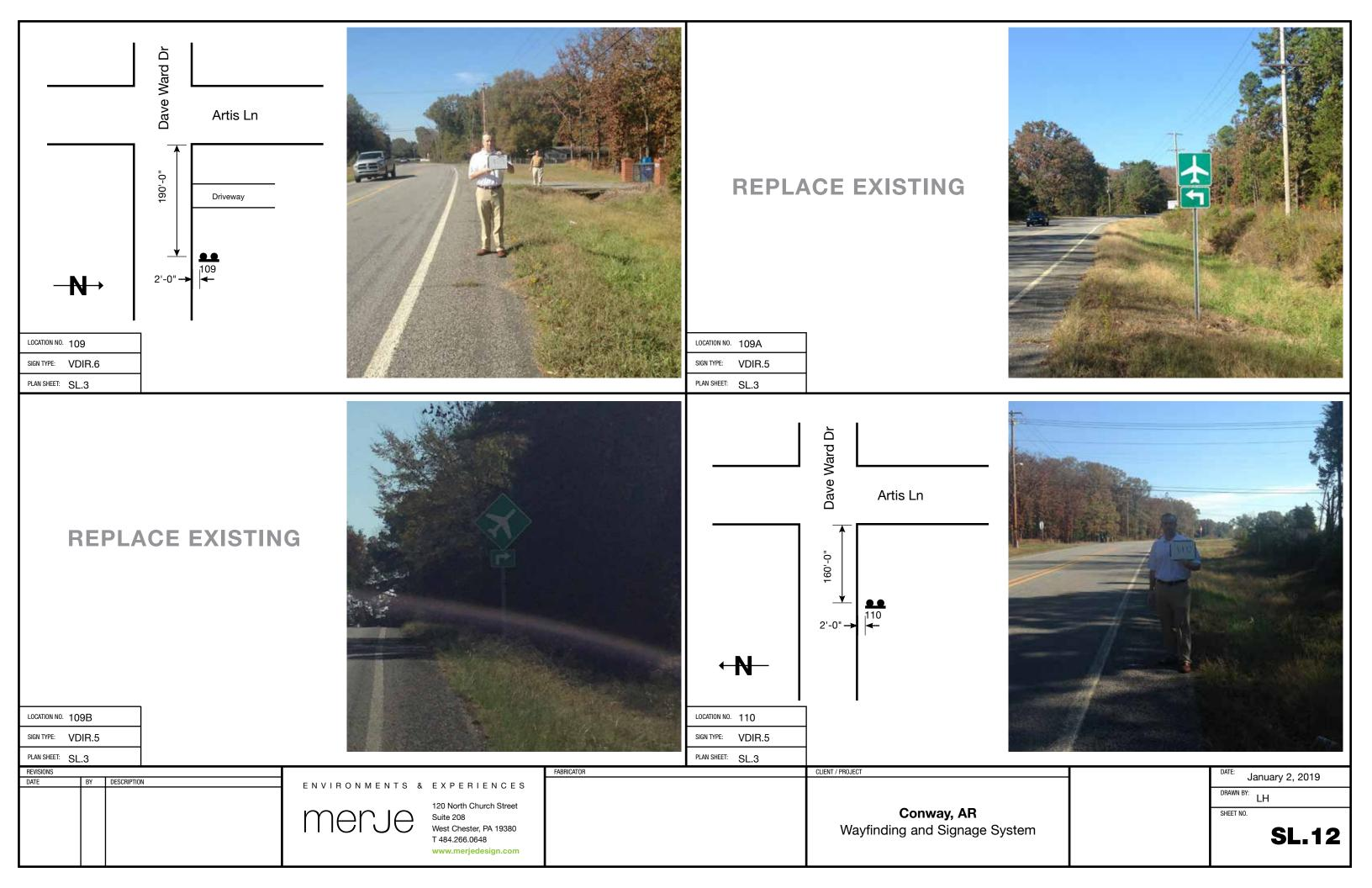
DRAWN BY: LH

SHEET NO.

























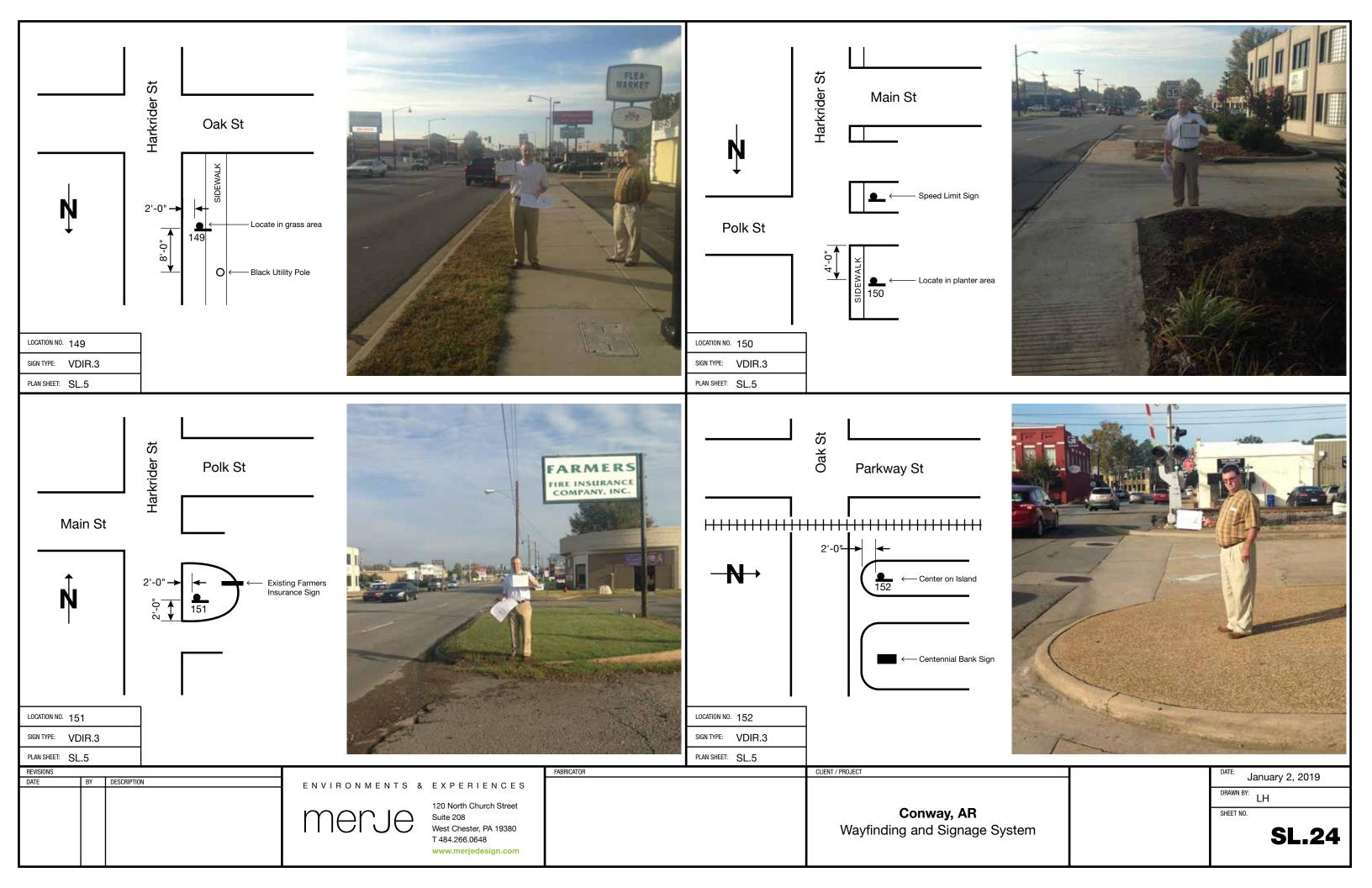


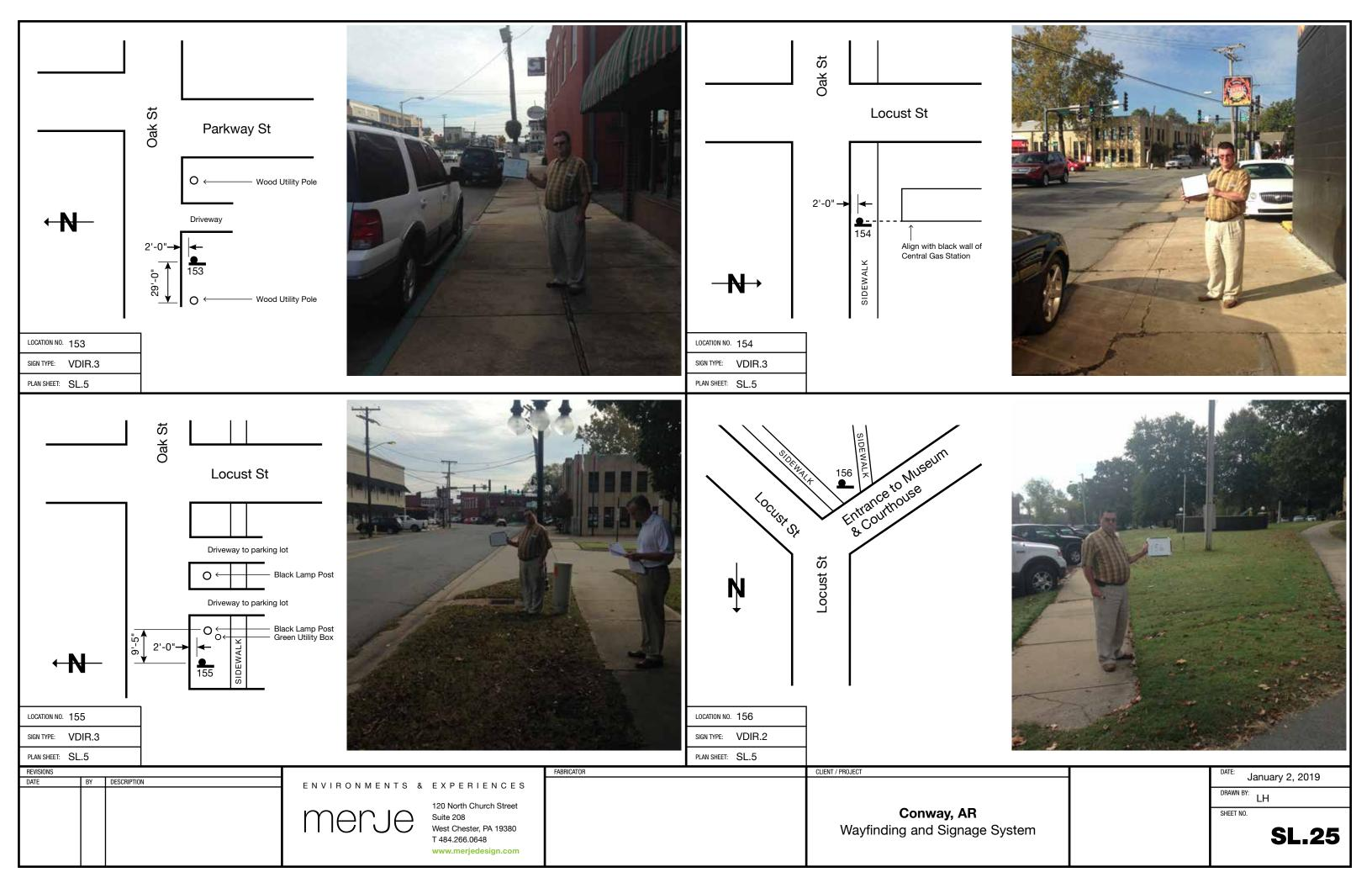




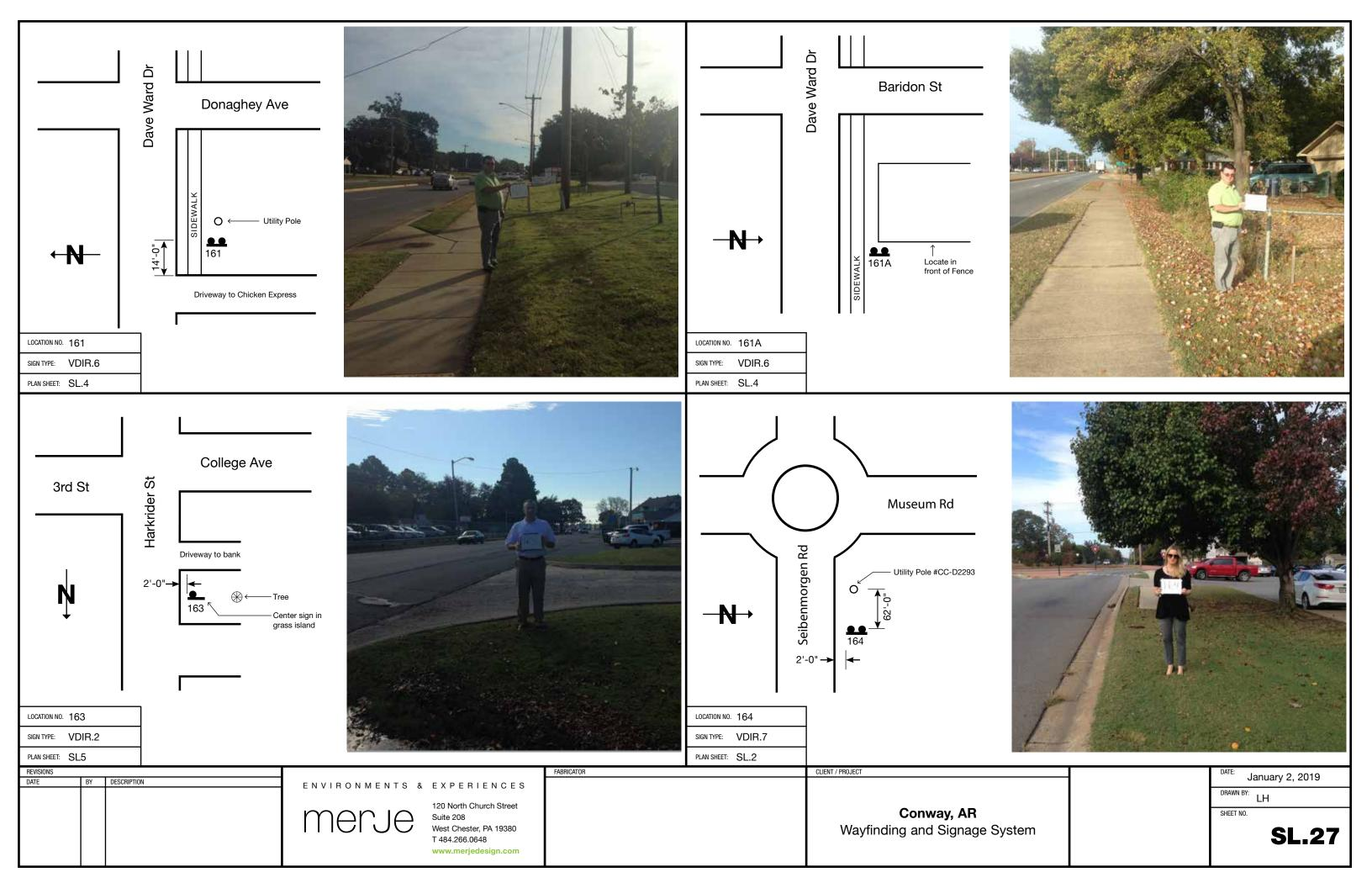















# University of Central Arkansas

**REPLACE EXISTING** 



LOCATION NO. 169

SIGN TYPE: VDIR.6

PLAN SHEET: SL.4

LOCATION NO. 170

SIGN TYPE: VDIR.5

PLAN SHEET: SL.4

### AREA UNDER CONSTRUCTION

**REPLACE EXISTING** 

LOCATION NO. 171

SIGN TYPE: VDIR.5

PLAN SHEET: SL.2

AREA UNDER CONSTRUCTION

LOCATION NO. 171A

SIGN TYPE: VDIR.4

PLAN SHEET: SL.2

CLIENT / PROJECT

REVISIONS

DATE BY DESCRIPTION

ENVIRONMENTS & EXPERIENC

Suite 2 West C T 484.2

120 North Church Street Suite 208 West Chester, PA 19380 T 484.266.0648 www.merjedesign.com FABRICATOR

**Conway, AR**Wayfinding and Signage System

DATE: January 2, 2019

DRAWN BY: LH

SHEET NO.

## AREA UNDER CONSTRUCTION

LOCATION NO. 171B

SIGN TYPE: VDIR.4

PLAN SHEET: SL.2

LOCATION NO. 171C
SIGN TYPE: VDIR.6

PLAN SHEET: SL.2

### **REPLACE EXISTING**

MORTH 60
65B
Downtown
Toad Suck

Dave Ward Dr

2'-0"

1111

— Mailbox

Driveway

LOCATION NO. 172A

SIGN TYPE: VDIR.6

PLAN SHEET: SL.4

REVISIONS

DATE BY DESCRIPTION ENTS & EXPERIENCES

100 North Church Street

merje

120 North Church Street Suite 208 West Chester, PA 19380 T 484.266.0648 www.merjedesign.com PLAN SHEET: SL.3

CLIENT / PROJECT

 $-N \rightarrow$ 

LOCATION NO. 173

SIGN TYPE: VDIR.6


**Conway, AR**Wayfinding and Signage System

January 2, 2019

DRAWN BY: LH

SHEET NO.

### MOUNT TO EXISTING POLE



### MOUNT TO EXISTING POLE



LOCATION NO. 301

SIGN TYPE: PARK.1

PLAN SHEET: SL.5

SIGN TYPE: PARK.1
PLAN SHEET: SL.5



LOCATION NO. 305

SIGN TYPE: PARK.2

PLAN SHEET: SL.5

EWF!

SIGN TYPE: PARK.2
PLAN SHEET: SL.5

REVISIONS

DATE BY DESCRIPTION

ENVIRONMENTS & EXPERIENCES

merje

120 North Church Street Suite 208 West Chester, PA 19380 T 484.266.0648 www.merjedesign.com CLIENT / PROJECT

**Conway, AR**Wayfinding and Signage System

DATE: January 2, 2019

DRAWN BY:

SHEET NO.



SIGN TYPE: PARK.3

PLAN SHEET: SL.5





FABRICATOR

LOCATION NO. 402 SIGN TYPE: PARK.2

PLAN SHEET: SL.5

LOCATION NO. 401 SIGN TYPE: PARK.3 PLAN SHEET: SL.5

LOCATION NO. 307

SIGN TYPE: PARK.2 PLAN SHEET: SL.5

REVISIONS BY DESCRIPTION

ENVIRONMENTS & EXPERIENCES

merje

120 North Church Street West Chester, PA 19380 T 484.266.0648 www.merjedesign.com

CLIENT / PROJECT

Conway, AR
Wayfinding and Signage System

January 2, 2019

DRAWN BY: LH

SHEET NO.





LOCATION NO. 402A

SIGN TYPE: PARK.3

PLAN SHEET: SL.5

LOCATION NO. 500

SIGN TYPE: PED.1

PLAN SHEET: SL.6



LOCATION NO. 502

PLAN SHEET: SL.6

SIGN TYPE: PED.2

PLAN SHEET: SL.6

REVISIONS

DATE BY DESCRIPTION E N V I R O N I

ENVIRONMENTS & EXPERIENCES

merje

120 North Church Street Suite 208 West Chester, PA 19380 T 484.266.0648 www.merjedesign.com Conway. AR

CLIENT / PROJECT


Conway, AR
Wayfinding and Signage System

January 2, 2019

DRAWN BY: LH
SHEET NO.



MOUNT TO EXISTING POLE



LOCATION NO. 503

SIGN TYPE: PED.1

PLAN SHEET: SL.6

LOCATION NO. 504

SIGN TYPE: PED.1

PLAN SHEET: SL.6

# MOUNT TO EXISTING POLE



MOUNT TO EXISTING POLE

LOCATION NO. 505

SIGN TYPE: PED.1

PLAN SHEET: SL.6

REVISIONS

BY DESCRIPTION ENTS & EXPERIENCES

merje

120 North Church Street Suite 208 West Chester, PA 19380 T 484.266.0648 www.merjedesign.com CLIENT / PROJECT

Conway, AR
Wayfinding and Signage System


January 2, 2019

DRAWN BY: LH

SHEET NO.



### MOUNT TO EXISTING POLE



LOCATION NO. 507

SIGN TYPE: PED.1

PLAN SHEET: SL.6

LOCATION NO. 508

SIGN TYPE: PED.1

PLAN SHEET: SL.6

### MOUNT TO EXISTING POLE



LOCATION NO. 510

SIGN TYPE: PED.2

PLAN SHEET: SL.6

LOCATION NO. 509

SIGN TYPE: PED.1

PLAN SHEET: SL.6

REVISIONS

DATE BY DESCRIPTION ENTS & EXPERIENCES

120 North Church Street

merje su we

120 North Church Street Suite 208 West Chester, PA 19380 T 484.266.0648 www.merjedesign.com

Conway, AR
Wayfinding and Signage System

CLIENT / PROJECT

January 2, 2019

DRAWN BY: LH

SHEET NO.

LOCATION NO. 514

SIGN TYPE: PED.1


PLAN SHEET: SL.6



LOCATION NO. 600

SIGN TYPE: KIOSK.1

PLAN SHEET: SL.6







LOCATION NO. 601

SIGN TYPE: KIOSK.1

PLAN SHEET: SL.6

BY DESCRIPTION

REVISIONS

ENVIRONMENTS & EXPERIENCES

merje

120 North Church Street Suite 208 West Chester, PA 19380 T 484.266.0648 www.merjedesign.com PLAN SHEET: SL.3

CLIENT / PROJECT

LOCATION NO. 602

SIGN TYPE: KIOSK.1

Conway, AR
Wayfinding and Signage System

DATE: January 2, 2019

DRAWN BY: LH
SHEET NO.



SIGN TYPE: KIOSK.1

PLAN SHEET: SL.2



SIGN TYPE: KIOSK.1

PLAN SHEET: SL.4

LOCATION NO. 603

**ON HOLD** 

LOCATION NO. 606

SIGN TYPE: KIOSK.1

PLAN SHEET: SL.2

MONOY

SIGN TYPE: KIOSK.1

PLAN SHEET: SL.2

merje

120 North Church Street Suite 208 West Chester, PA 19380 T 484.266.0648 www.merjedesign.com

**Conway, AR**Wayfinding and Signage System

CLIENT / PROJECT

January 2, 2019

DRAWN BY: LH

SHEET NO.



SIGN TYPE: TRAIL.2

PLAN SHEET: SL.3



#### REPLACE EXISTING



SIGN TYPE: TRAIL.3

PLAN SHEET: SL3

CLIENT / PROJECT

LOCATION NO.	703
SIGN TYPE:	TRAIL.2
DI ANI CHEET:	CI 2

LOCATION NO. 700

SIGN TYPE: TRAIL.3

PLAN SHEET: SL.3

REVISIONS

DATE BY DESCRIPTION

ENVIRONMENTS & EXPERIENCES

merje

120 North Church Street Suite 208 West Chester, PA 19380 T 484.266.0648 www.merjedesign.com

Conway, AR
Wayfinding and Signage System

704	
	1
1 h	

DATE: January 2, 2019

DRAWN BY:

SHEET NO.



SIGN TYPE: TRAIL.2

PLAN SHEET: SL.3





LOCATION NO. 707

SIGN TYPE: TRAIL.2

PLAN SHEET: SL.2



LOCATION NO. 706 SIGN TYPE: TRAIL.1 PLAN SHEET: SL.2

LOCATION NO. 704A

SIGN TYPE: TRAIL.2 PLAN SHEET: SL.3

REVISIONS BY DESCRIPTION

ENVIRONMENTS & EXPERIENCES

merje

120 North Church Street Suite 208 West Chester, PA 19380 T 484.266.0648 www.merjedesign.com

CLIENT / PROJECT

Conway, AR
Wayfinding and Signage System

January 2, 2019 DRAWN BY: LH

SHEET NO.



SIGN TYPE: TRAIL.3

PLAN SHEET: SL.2





LOCATION NO. 710A

SIGN TYPE: TRAIL.3

PLAN SHEET: SL.5

LOCATION NO. 710

SIGN TYPE: TRAIL.3

PLAN SHEET: SL.2

LOCATION NO. 708

PLAN SHEET: SL.2

REVISIONS

DATE BY DESCRIPTION

ENVIRONMENTS & EXPERIENCES

merje


120 North Church Street Suite 208 West Chester, PA 19380 T 484.266.0648 www.merjedesign.com CLIENT / PROJECT

Conway, AR
Wayfinding and Signage System

DATE: January 2, 2019

DRAWN BY: LH

SHEET NO.



Already Existing Sign

LOCATION NO. 800

SIGN TYPE: PARKID.1

PLAN SHEET: SL.2

LOCATION NO. 801

SIGN TYPE: PARKID.1

PLAN SHEET: SL.2





**REPLACE EXISTING** 



LOCATION NO. 802

SIGN TYPE: PARKID.1

PLAN SHEET: SL.2

BY DESCRIPTION

ENVIRONMENTS & EXPERIENCE

merje

120 North Church Street Suite 208 West Chester, PA 19380 T 484.266.0648 CLIENT / PROJECT

Conway, AR
Wayfinding and Signage System

January 2, 2019

DRAWN BY: LH

SHEET NO.



SIGN TYPE: PARKID.1

PLAN SHEET: SL.1

LOCATION NO. 806

SIGN TYPE: PARKID.1

PLAN SHEET: SL.1

LOCATION NO. SIGN TYPE:

LOCATION NO. SIGN TYPE: PLAN SHEET:

PLAN SHEET: REVISIONS DATE BY DESCRIPTION

ENVIRONMENTS & EXPERIENCES


120 North Church Street West Chester, PA 19380 T 484.266.0648 www.merjedesign.com FABRICATOR

Conway, AR
Wayfinding and Signage System

CLIENT / PROJECT

January 2, 2019 DRAWN BY:

SHEET NO.



LOCATION NO. 121a

SIGN TYPE:

PLAN SHEET:

LOCATION NO. 121b

PLAN SHEET:

STOP

FABRICATOR

LOCATION NO.
SIGN TYPE:

PLAN SHEET:

LOCATION NO. 121c

PLAN SHEET:

SIGN TYPE:

REVISIONS

DATE BY DESCRIPTION

ENVIRONMENTS & EXPERIENCES

merje

120 North Church Street Suite 208 West Chester, PA 19380 T 484.266.0648 www.merjedesign.com Conway, AR
Wayfinding and Signage System

CLIENT / PROJECT

DRAWN BY: LH
SHEET NO.

SL.43

January 2, 2019



LOCATION NO. 121d

SIGN TYPE:

PLAN SHEET:

LOCATION NO. 121e

PLAN SHEET:



LOCATION NO. 121f

PLAN SHEET:

SIGN TYPE:

REVISIONS

DATE BY DESCRIPTION

SIGN TYPE:

PLAN SHEET:

FABRICATOR

ENVIRONMENTS & EXPERIENCES

120 North Church Street
Suite 208
West Chester, PA 19380
T 484.266.0648
www.merjedesign.com

CLIENT / PROJECT

LOCATION NO. 121g

Conway, AR
Wayfinding and Signage System

DATE:	January 2, 2019
DRAWN	BY:

SHEET NO.





LOCATION NO. 152a

SIGN TYPE:

PLAN SHEET:

LOCATION NO. 153a

SIGN TYPE:

PLAN SHEET:



FABRICATOR

LOCATION NO. ### SIGN TYPE:

PLAN SHEET:

LOCATION NO. 166a

SIGN TYPE: PLAN SHEET:

REVISIONS BY DESCRIPTION

ENVIRONMENTS & EXPERIENCES

merje

120 North Church Street T 484.266.0648 www.merjedesign.com

CLIENT / PROJECT

Conway, AR
Wayfinding and Signage System

January 2, 2019 DRAWN BY: LH

SHEET NO.



LOCATION NO. 124b

SIGN TYPE:

PLAN SHEET:

LOCATION NO. 124c
SIGN TYPE:

PLAN SHEET:



LOCATION NO. 124d

SIGN TYPE:

PLAN SHEET:

REVISIONS

DATE BY DESCRIPTION

LOCATION NO. 126a

SIGN TYPE:

PLAN SHEET:

ENVIRONMENTS & EXPERIENCES

merje

120 North Church Street Suite 208 West Chester, PA 19380 T 484.266.0648 www.merjedesign.com FABRICATOR CLIENT / PROJECT

Conway, AR
Wayfinding and Signage System

DATE: January 2, 2019

DRAWN BY: LH

SHEET NO.

